## **SEAT LEASE INSTRUCTIONS**

Step 1:

Log into your My Richmond Account

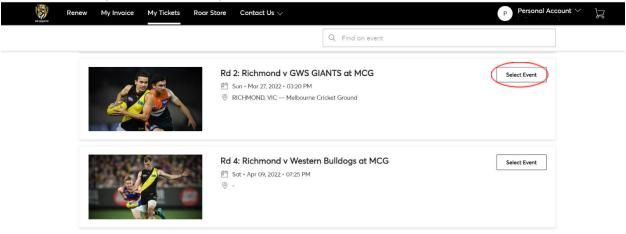


## Step 2:

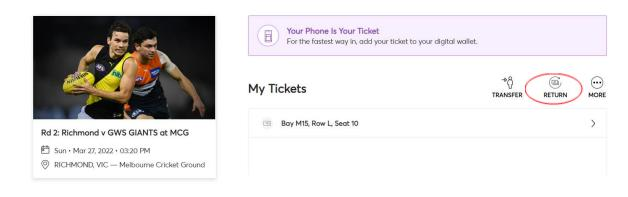
Click on 'My Tickets'

## Step 3:

Select the match you wish to return your seat for

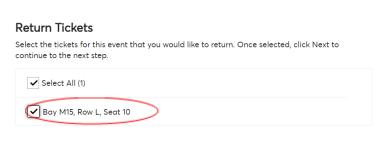


**Step 4:** Click 'Return'

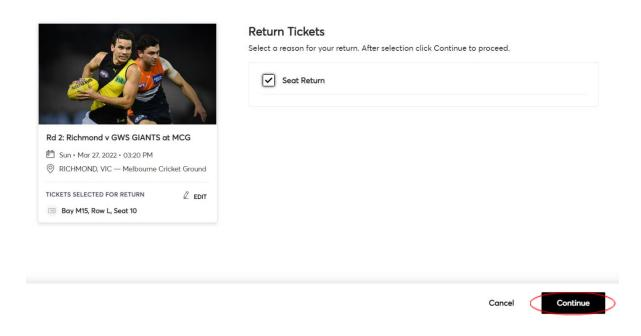


**Step 5:**Select the seat you wish to return and click 'continue'





**Step 6:**Select 'seat return' and click 'continue'



**Step 7:**Review your details and click 'submit'. Please note, this cannot be undone so only return your seat if you are 100% sure.

